

METROPOLITAN
TRANSPORTATION
COMMISSION

# The Future of Freeways

Problem-Solving and Visioning for the Future of Transportation in the Bay Area



Agenda

- Welcome (5 minutes)
- **Poll** Top priorities for the future of Bay Area freeways (5 *minutes*)
- Presentation The (other) story of freeways (25 minutes)
- **Q & A** (5 minutes)
- **Poll** Top priorities for the future of Bay Area freeways (5 *minutes*)
- **Presentation** Looking forward (15 minutes)
- **Poll** Draft goals for the next generation Bay Area freeway network (5 minutes)
- **Q & A** (20 minutes)
- Closing (5 minutes)





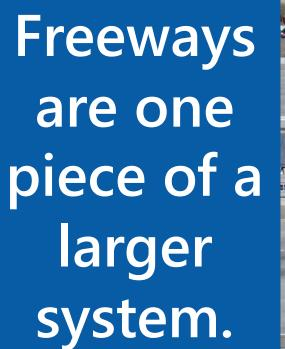
# POLL

### What should be policymakers' **top priorities** when planning for the future of Bay Area freeways?










-









#### We have transportation problems to solve.



## Inequity

How do we address the mistakes of the past?

## Funding

How do we get more bang for the buck?

## Congestion

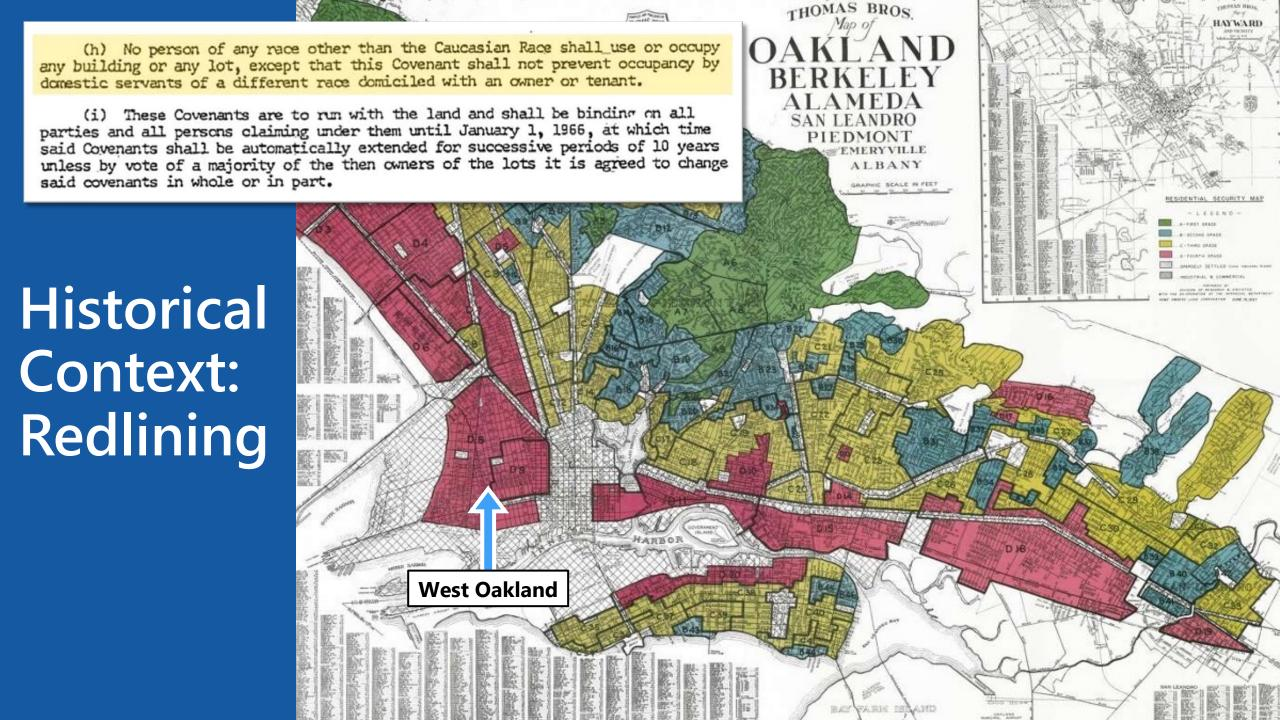
How do we move more people more efficiently?

# The Inequities of Freeways: Past and Present

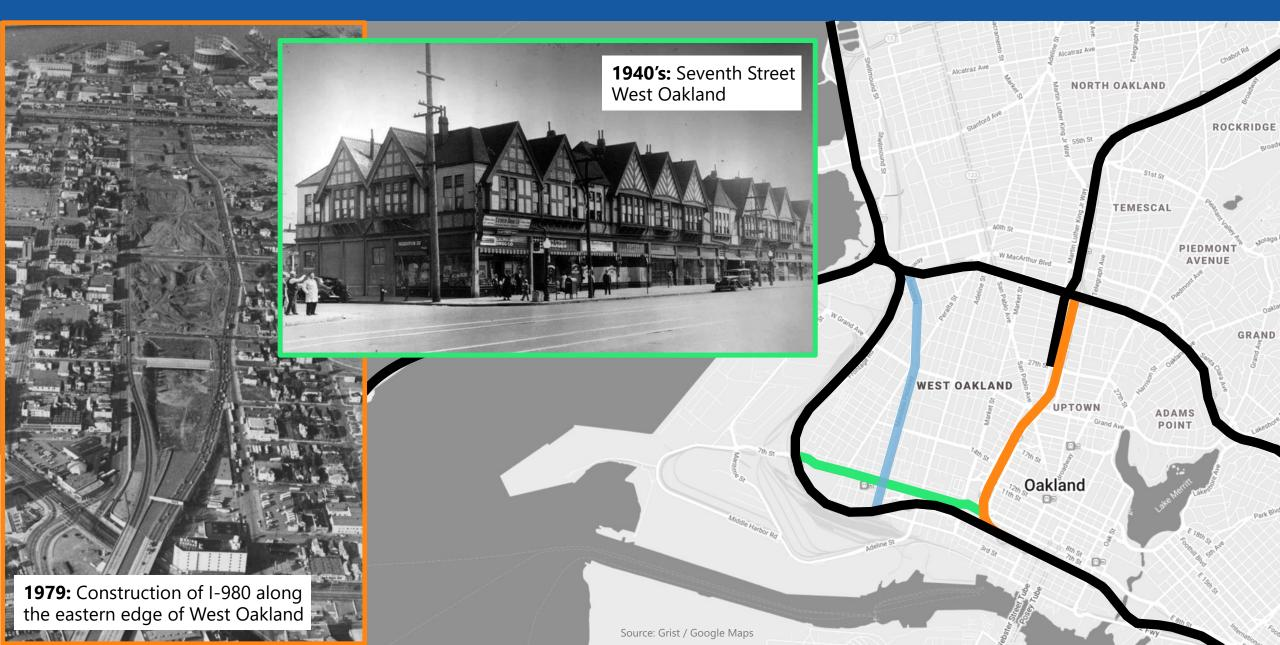


6

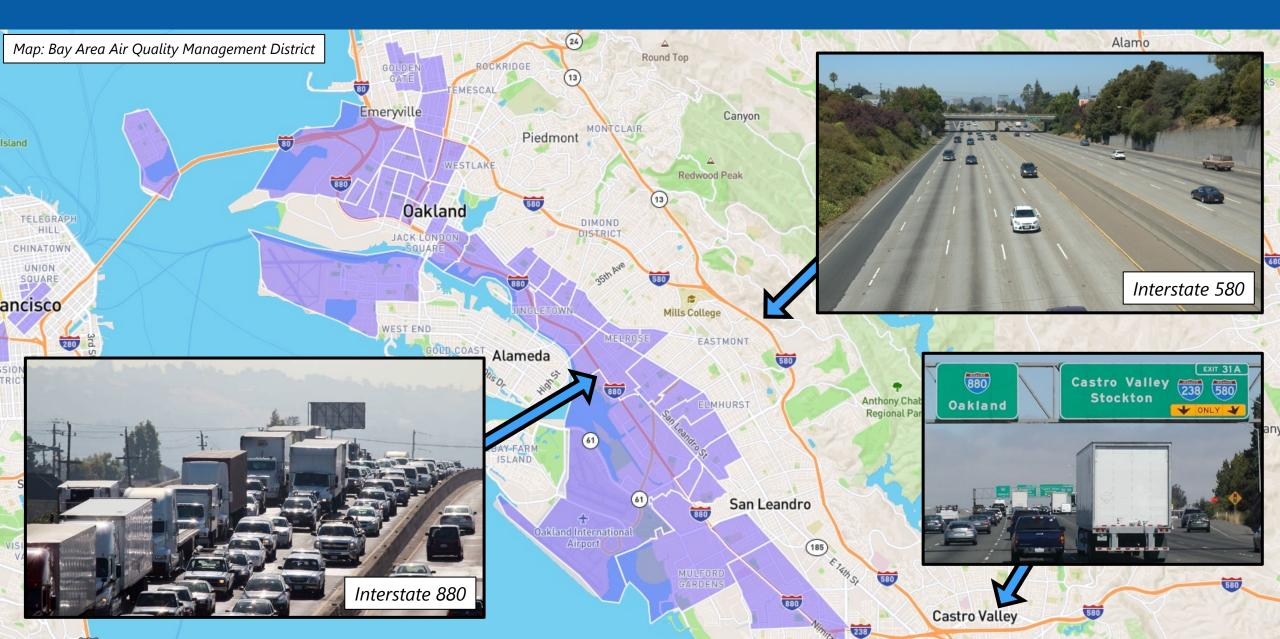




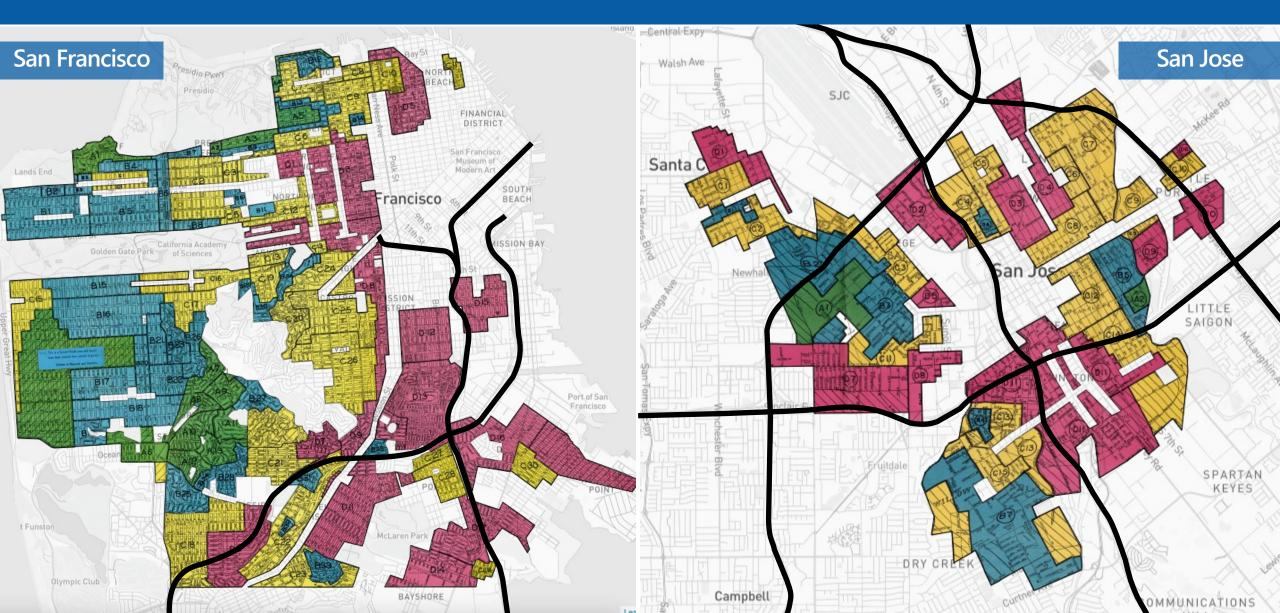
#### **Initial Community Impacts of Freeway Construction**




#### **Environmental Health Inequity of Freeway-Adjacent Communities**



## Bay Area Redlining & Freeways



#### Who Benefitted Most From Freeways?

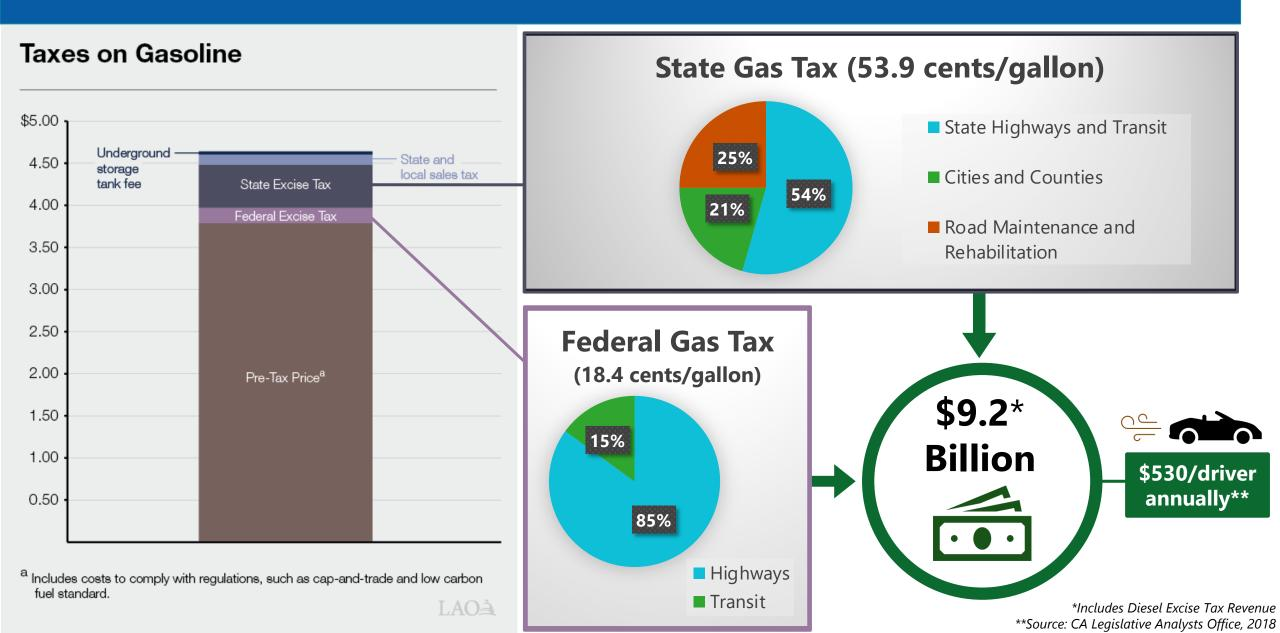


# Transportation Funding





#### Your Gas Tax Dollars





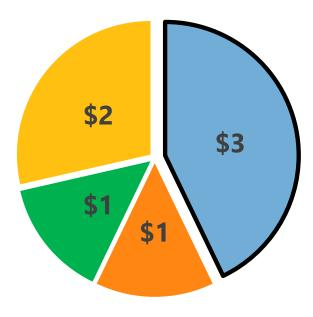
#### Your Gas Tax Dollars at Work



19<sup>th</sup> Ave Roadway Rehab

## Bay Area Bridge Tolls


Bridge Toll Spending Total: \$7.00



Bridge Seismic Refrofit Work
Regional Measure 1 Investments
Regional Measure 2 Investments

Regional Measure 3 Investments

Note: Regional Measures are ballot initiatives approved by voters, in this case establishing and raising bridge tolls.



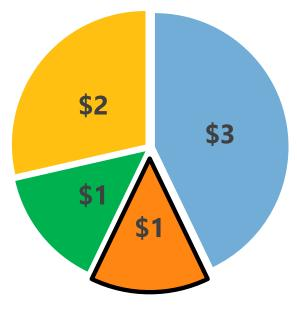




15

# Bay Area Bridge Tolls





Bridge Seismic Refrofit Work
Regional Measure 1 Investments
Regional Measure 2 Investments

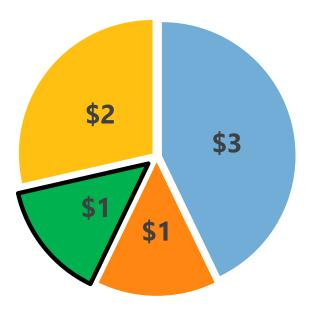
Regional Measure 3 Investments

Note: Regional Measures are ballot initiatives approved by voters, in this case establishing and raising bridge tolls.




## Bay Area Bridge Tolls

Bridge Toll Spending Total: \$7.00



Bridge Seismic Refrofit Work
Regional Measure 1 Investments
Regional Measure 2 Investments
Regional Measure 3 Investments

Note: Regional Measures are ballot initiatives approved by voters, in this case establishing and raising bridge tolls.

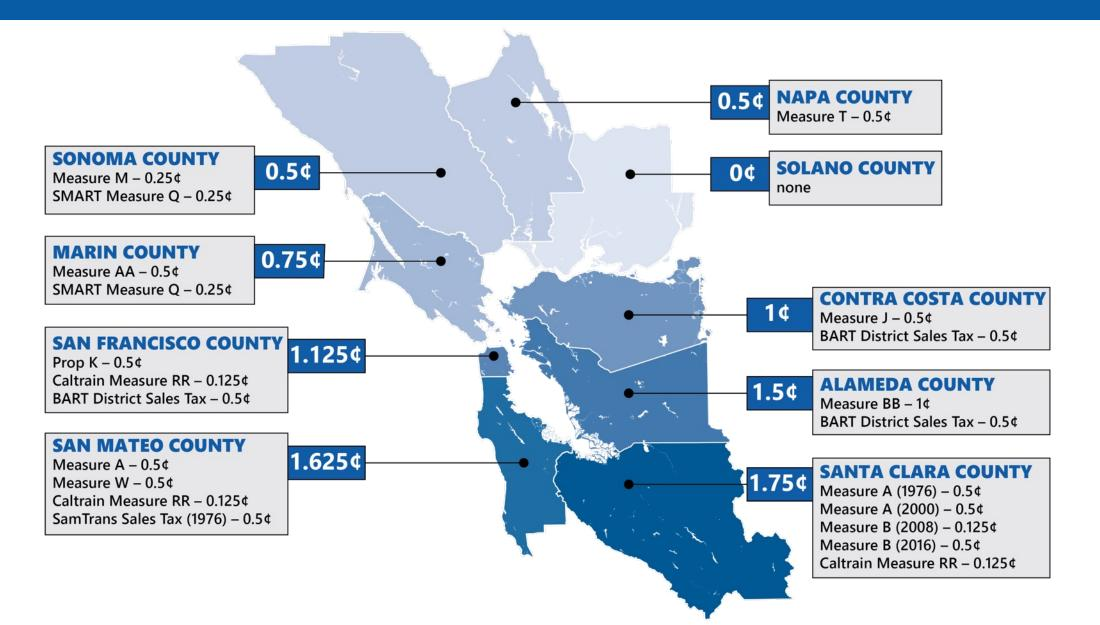




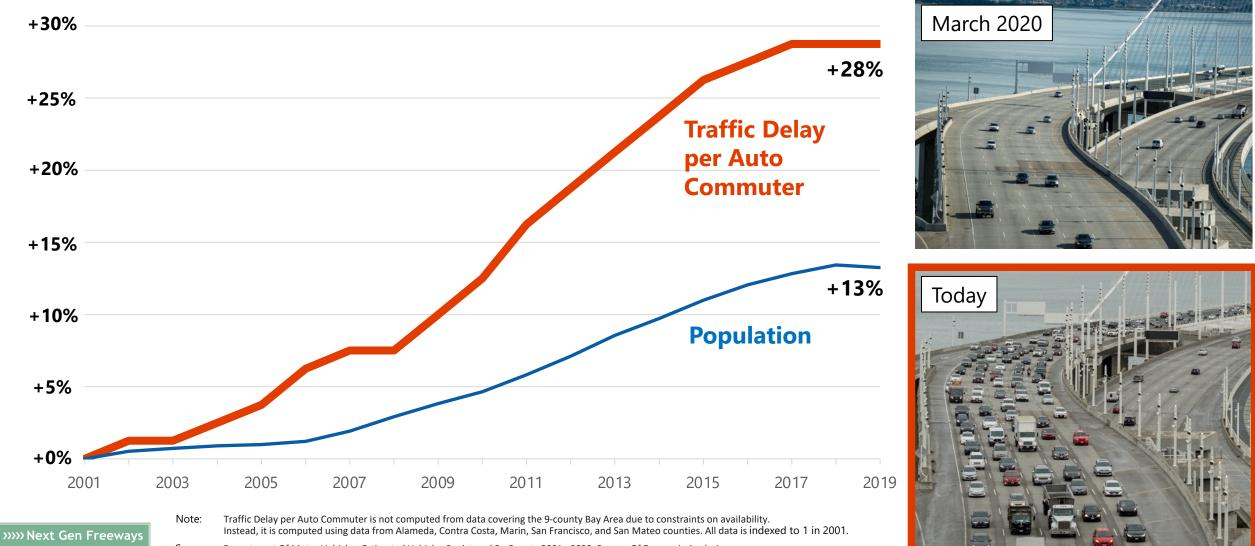
#### **BART Fremont-to-Warm Springs Extension**



#### **Transportation Sales Taxes**



#### **Congestion Continues to Rise**




Source: Department Of Motor Vehicles Estimated Vehicles Registered By County 2001 - 2020; Bureau Of Economic Analysis; Metropolitan Transportation Commission Vital Signs; Texas A&M Transportation Institute Urban Mobility Report

# Congestion: What We Know






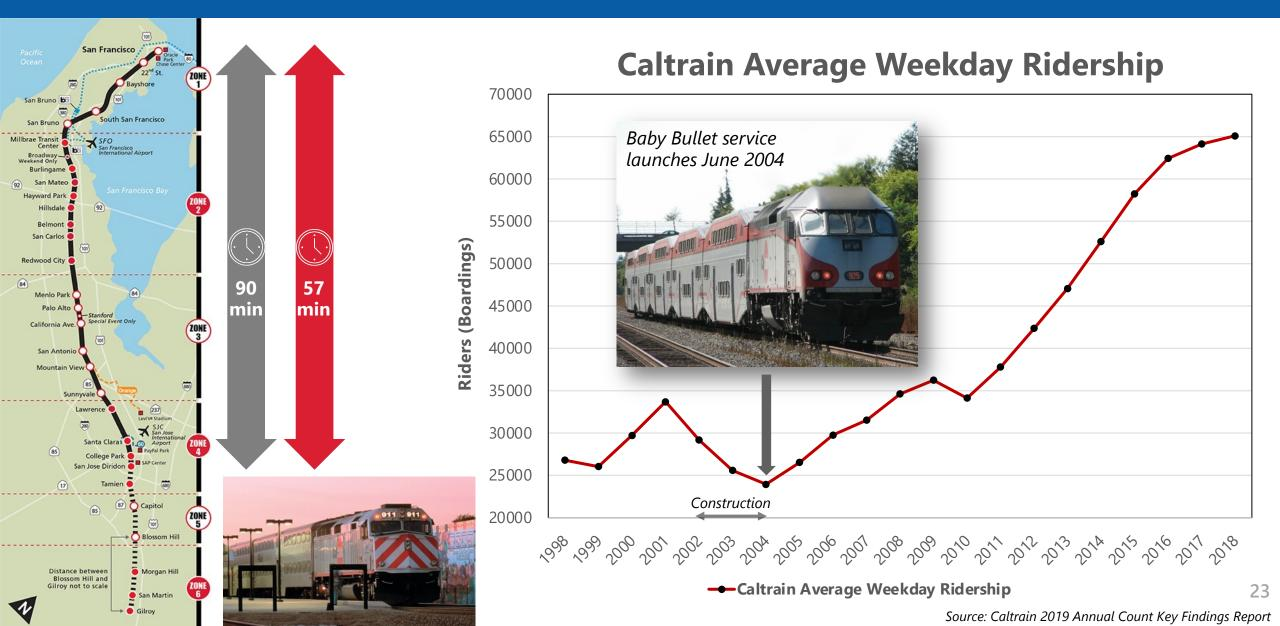
#### More Lanes ≠ Less Congestion



#### Congestion can be <u>managed</u>, not eliminated.



#### Influencing travel behavior requires carrots and sticks.



#### Influencing travel behavior requires carrots and sticks.



#### Our Region is <u>Designed</u> to Favor Driving.



#### We have transportation problems to solve.



## Inequity

How do we address the mistakes of the past?

## Funding

How do we get more bang for the buck?

## Congestion

How do we move more people more efficiently?





# Questions?



# POLL

### What should be policymakers' **top priorities** when planning for the future of Bay Area freeways?





#### **Efforts to Address Freeway Inequity**



#### Housing Strategies | Plan Bay Area 2050



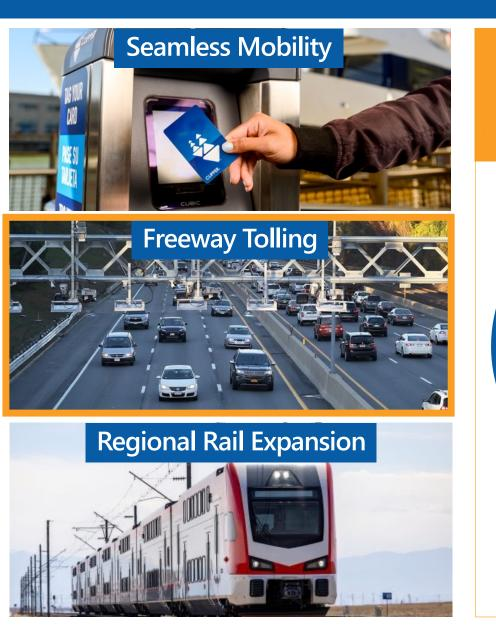


#### Transform Aging Malls & Office Parks





#### Transportation Strategies | Plan Bay Area 2050



TRANSPORTATION \$110 **Billion** \$468 Billion

- Funding Gap that Will Require New Revenue Sources
- Funding Covered by Anticipated Revenue Sources

#### Express Lane/Express Bus Network



#### **Equity-Priority Enhancements**



Vision Zero Policy Advancements



# Per-Mile Freeway Tolling

Plan Bay Area 2050 Transportation Strategy #5

#### TRANSPORTATION









Draft Goals: Next Generation Bay Area Freeways



**Affordable.** Avoid prohibitive costs on residents.



**Efficient.** Advance competitive multimodal travel alternatives and reduce traffic congestion.



**Reliable.** Improve travel time and reliability, prioritizing carpools and public transit.



**Reparative.** Support community priorities in freeway-adjacent communities impacted by 20th-century transportation policy decisions.





**Safe.** Promote safer road conditions and improved environmental health.





# What do you think?

Please complete the questionnaire to provide feedback/comments on the draft goals for the future of Bay Area freeways.







# Questions?



#### **Study Timeline**







# Thank you

#### Please complete the feedback survey!

#### Staff Contacts:

Anup Tapase, Project Manager – Next Generation Bay Area Freeways Study <u>atapase@bayareametro.gov</u>

Dave Vautin, Assistant Director – Major Plans <u>dvautin@bayareametro.gov</u>

*Learn more: <u>www.MTC.ca.gov/NextGenFreeways</u>* 

